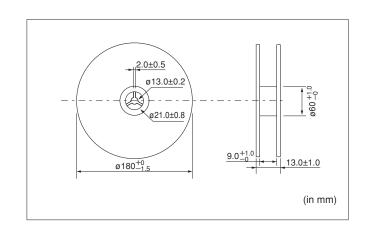
Minimum Quantity Guide

Part Number	Quantity (pcs.)	
	Paper Tape	Embossed Tape
NCP03	15,000	
NCP15	10,000	-
NCP18	4,000	
NCP21	-	4,000

Tape Carrier Packaging

1. Dimensions of Reel



- 2. Taping Method
- A tape in a reel contains Leader unit and Trailer unit where products are not packed. (Please refer to the figure at the right.)
- (2) The top and base tapes or plastic and cover tape are not stuck at the first five pitches minimum.
- (3) A label should be attached on the reel. (MURATA's part number, inspection number and quantity should be marked on the label.)
- (4) Taping reels are packed in a package.

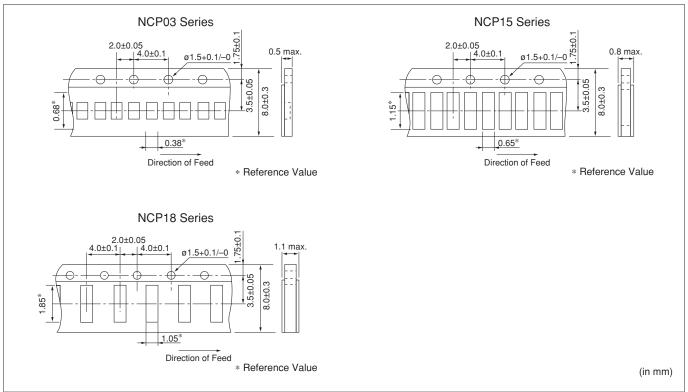
40 min. Trailer Unit Chip-mounting Unit Direction of Feed (in mm)

Continued on the following page.

muRata

Continued from the preceding page.

3. Paper Tape (NCP03/15/18 Series)



(1) Other Conditions

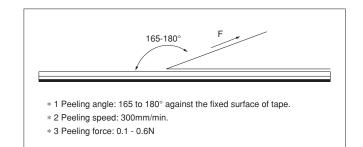
(a) Packaging

Products are packaged in the cavity of the base tape and sealed by a top tape and bottom tape.

(b) Tape

The top tape and bottom tape have no joints and products are packaged and sealed in the cavity of the base tape, continuously.

(2) Peeling Force of Top Tape



(3) Pull Strength

Pull strength of top tape is specified at 10N minimum. Pull strength of bottom tape should be specified 5N minimum.

Continued on the following page.

muRata

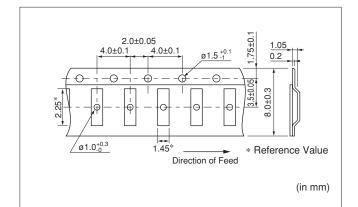
- Continued from the preceding page.
- 4. Embossed Tape (NCP21 Series)
- (1) Other Conditions
 - (a) Packaging

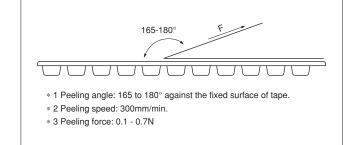
Products are packaged in the each cavity of Embossed tape and sealed by Cover tape.

(b) Tape

Cover tape has no joints.

(2) Peeling Force of Cover Tape





(3) Tape Strength

Pull strength of Embossed tape and Cover tape should be specified 10N minimum.

muRata